
74,504-119,250 Square Feet ~ Divisible Heavy Trailer & Auto Parking ~ Fully Racked







23623 COLONIAL PARKWAY, KATY, TEXAS

- 74,504-119,250 Square Feet (SF) Available
- Current Availability: 74,504 SF
- 100% Freezer / Cooler

- 32'-34' Ceiling
- Fully-Racked
- 29 Dock Doors

- Heavy Trailer & Auto Parking
- Immediate I-10 & Grand Parkway/SR-99 Access

74,504-119,250 Square Feet ~ Divisible Heavy Trailer & Auto Parking ~ Fully Racked



CURRENT AVAILABILITY

Total: 74,504 SF

Freezer Dock: 8,763 SF ~ 16 dock doors

Freezer: 64,073 SF

• Future Office: 1,680 SF

FUTURE AVAILABILITY

Total: 44,746 SF

• Freezer: 18,891 SF

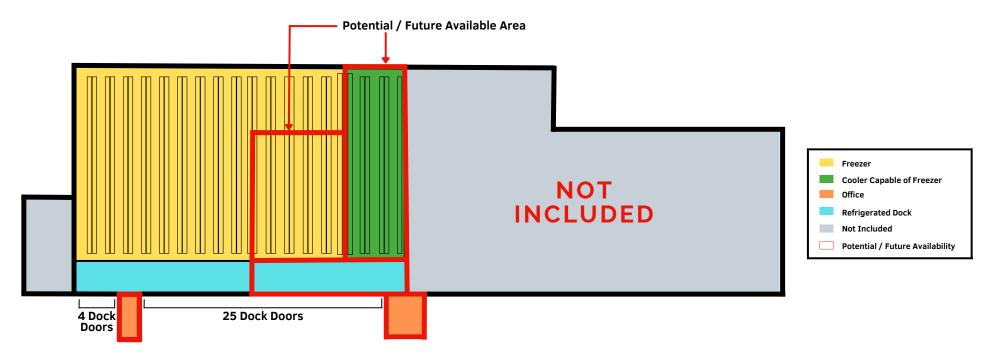
Cooler Capable of Freezer*:

18,108 SF ~ 13 dock doors

Refrigerated Dock: 7,747 SF

Future Office: TBD

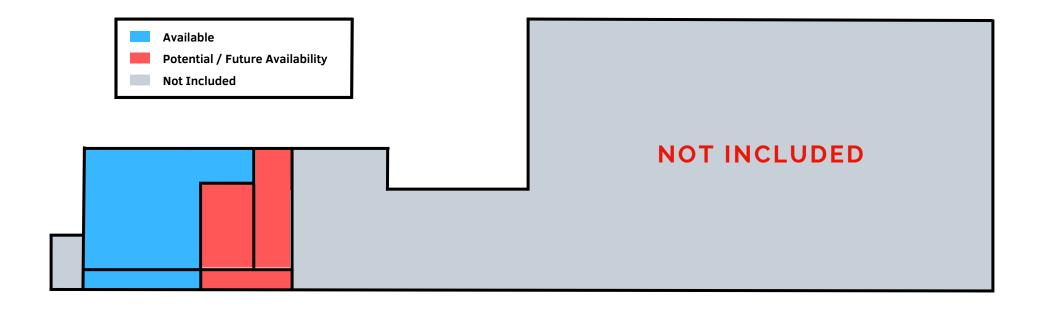
COLD STORAGE SECTION FLOORPLAN



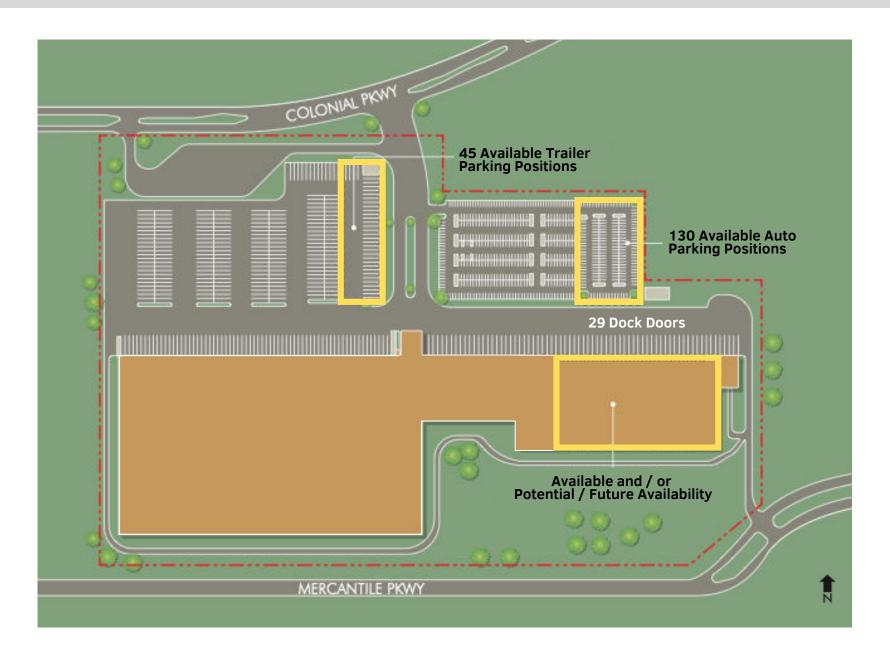
74,504-119,250 Square Feet ~ Divisible Heavy Trailer & Auto Parking ~ Fully Racked



TOTAL BUILDING FLOORPLAN







74,504-119,250 Square Feet ~ Divisible Heavy Trailer & Auto Parking ~ Fully Racked






CONSTRUCTION

- Insulated metal panel & steel frame
- Fully-sprinklered, with in-rack sprinklers
- Central ammonia engine room
- LED light fixtures to be installed
- 40' deep dock
- Concrete truck courts & trailer parking
- Guard shack-controlled access point











74,504-119,250 Square Feet ~ Divisible Heavy Trailer & Auto Parking ~ Fully Racked



OTHER

- Fully-racked ~ single deep
- Trailer parking: 45 positions
- Auto parking: 130 positions
- Immediate I-10 access











